


MINIMUM DISCLOSURE DOCUMENT

31 JANUARY 2022



Stability | Strength | Safety

NOBLE PP BCI WORLDWIDE FLEXIBLE FUND OF FUNDS (A1)

MANAGED BY: NOBLE PRIVATE PORTFOLIOS (PTY) LTD - AUTHORISED FSP 568

INVESTMENT OBJECTIVE

The funds is a worldwide flexible fund of funds with the primary investment objective to provide investors with a high long-term total return by investing across local and global asset classes.

INVESTMENT POLICY

Investments to be included in the portfolio will, apart from money market instruments and cash, consist of participatory interests and other forms of participation of local and global collective investment schemes, or other similar schemes operated in territories with a regulatory environment which is to the satisfaction of the manager and trustee of a sufficient standard to provide investor protection at least equivalent to that in South Africa and which is consistent with the portfolio's primary objective, investing in equity securities, property securities, non-equity securities, money market instruments, preference shares, listed and unlisted financial instruments, bonds and other interestbearing instruments and securities.

PERFORMANCE (Net of Fees)

Cumulative (%)	1 Year	3 Years	5 Years	10 Years	Since Inception
Fund	-	-	-	-	-
Fund Benchmark	-	-	-	-	-
Annualised (%)					
Fund	-	-	-	-	-
Fund Benchmark	-	-	-	-	-

Inception date: 28 Jan 2022

Annualised return is the weighted average compound growth rate over the period measured.

Highest and Lowest

Calendar yea	ar performance since inception
High	-
Low	-

FUND INFORMATION

Portfolio Manager:	Piet de Jongh/Pieter van Zyl
Launch date:	28 Jan 2022
Portfolio Value:	R 171 972 236
NAV Price (Fund Inception):	100 cents
NAV Price as at month end:	104.40 cents
JSE Code:	NPPWA1
ISIN Number:	ZAE000298899
ASISA Category:	Global Multi Asset Flexible
Fund Benchmark:	ASISA Worldwide Multi Asset
	Flexible category average
Minimum Investment Amount:	None
#Monthly Fixed Admin Fee:	R15 excl. VAT on all direct
	investor accounts with balances
	of less than R100 000
Valuation:	Daily
Valuation time:	08:00 (T+1)
Transaction time:	14:00
Regulation 28:	No

FEE STRUCTURE

Annual Service Fee:	1.15% (Incl. VAT)
Initial Advisory Fee (Max):	3.45% (Incl. VAT)
Annual Advice Fee:	0 - 1.15% (if applicable)
Initial Fee:	0.00% (Incl. VAT)
Performance Fee:	None
* Total Expense Ratio (TER): Performance fees incl in TER: Portfolio Transaction Cost: Total Investment Charge:	Sep 21 :N/A-TER (PY:N/A) Sep 21 :N/A (PY:N/A) Sep 21 :N/A (PY:N/A) Sep 21 :N/A (PY:N/A) All percentages include VAT

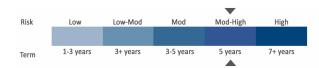
Income Distribution (cpu)

Feb-21	Mar-21	Apr-21	May-21	Jun-21	Jul-21
-	-	-	-	-	-
Aug-21	Sep-21	Oct-21	Nov-21	Dec-21	Jan-22
-	-	-	-	-	-

30 June/31 December 2nd working day of Jul/Jan

Date of Income Declaration: Date of Income Payment:

RISK PROFILE



Moderate - High Risk

- This portfolio holds more equity exposure than a medium risk portfolio but less than a high-risk portfolio. In turn the expected volatility is higher than a medium risk portfolio, but less than a high-risk portfolio. The probability of losses is higher than that of a medium risk portfolio, but less than a high-risk portfolio and the expected potential long term investment returns could therefore be higher than a medium risk portfolio.
- Where the asset allocation contained in this MDD reflects offshore exposure, the portfolio is exposed to currency risks. The portfolio is exposed to equity as well as default and interest rate
- risks
- Therefore, it is suitable for medium to long term investment horizons.

NOBLE PP BCI WORLDWIDE FLEXIBLE FUND OF FUNDS A1

MINIMUM DISCLOSURE DOCUMENT | 31 JANUARY 2022



PORTFOLIO HOLDINGS

Asset Allocation	n (%)			As at 31 D	ec 2021	Top Holdings (%) A	s at 31 Dec 2021
				_		BlueAlpha BCI Global Equity D	19.6
Offshore Equity Domestic Cash	7.5	1		72.97		Satrix MSCI World ETF	19.6
Offshore Property	5.97					Vunani BCI Global Macro C	19.4
Domestic Bonds	5.76					Old Mutual Global Equity B1	9.8
Domestic Equity Offshore Cash	2.48					Investec W&I BCI Global Leaders Eq B	
	0.07					Noble PP Flexible A1	9.0
	0.01					Sesfikile BCI Global Property B	5.1
Offshore Bonds	0.01					Select BCI Blended Equity Strategy B	4.7
	0	30	60	90	120	Select ber biended Equity Strategy b	4.7

Derivative exposure included above (look-through on underlying funds included) 0.85%

INFORMATION AND DISCLOSURES

Risks

Certain investments - including those involving futures, options, equity swaps, and other derivatives may give rise to substantial risk and might not be suitable for all investors. Where foreign securities are included in the portfolio there may be additional risks such as potential constraints on liquidity and repatriation of funds, macroeconomic risk, political risk, foreign exchange risk, tax risk, settlement risk as well as potential limitations on the availability of market information.

PROJECTED TOTAL EXPENSE RATIO (TER)

Please note: A higher TER ratio does not necessarily imply a poor return, nor does a low TER imply a good return. The current TER cannot be regarded as an indication of future TER's. Transaction Costs are a necessary cost in administering the Fund and impacts Fund returns. It should not be considered in isolation as returns may be impacted by many other factors over time including market returns, the type of Fund, the investment decisions of the investment manager and the TER. The prior year ("PY") TER and Transaction cost calculations are based upon the portfolio's direct costs for the financial year ended 30 June 2021, whilst the underlying portfolios' ratio and cost calculations are based upon their most recent published figures, being 30 September 2021.

Effective Annual Cost:

Boutique Collective Investments adopted the ASISA Standard on Effective Annual Cost ("EAC"). The EAC measure allows you to compare charges on your investments as well as their impact on your investment returns prior to investing. For further information regarding the ASISA Standard on Effective Annual Cost and access to the EAC calculator please visit our website at www.bcis.co.za. BCI calculates the EAC as per the ASISA standard for a period of 3 years up till the most recent TER reporting period.

#Monthly Fixed Admin Fee: R15 excl. VAT which will apply to all direct investor accounts with balances of less than R100 000 at month end, unless an investor transacts online, in which case no such fee will be levied.

Total Investment Charges

* Total Expense Ratio (TER)	Transactional Cost (TC)	Total Investment Charge (TER & TC)
N/A	N/A	N/A
Of the value of the Fund was incurred as expenses relating to the administration of the Fund.	Of the value of the Fund was incurred as costs relating to the buying and selling of the assets underlying the Fund.	Of the value of the Fund was incurred as costs relating to the investment of the Fund.

FAIS Conflict of Interest Disclosure

Please note that your financial advisor may be a related party to the co-naming partner and/or BCI. It is your financial advisor's responsibility to disclose all fees he/she receives from any related party. The portfolio's TER includes all fees paid by portfolio to BCI, the trustees, the auditors, banks, the co-naming partner, underlying portfolios, and any other investment consultants/managers as well as distribution fees and LISP rebates, if applicable. The portfolio's performance numbers are calculated net of the TER expenses. The investment manager earns a portion of the service charge and performance fees where applicable. In some instances portfolios invest in other portfolios which form part of the BCI Scheme. These investments will be detailed in this document, as applicable.

Investment Manager

Noble Private Portfolios (Pty) Ltd is an authorised Financial Service Provider FSP 568.

- -- Additional information, including application forms, annual or quarterly reports can be obtained from BCI, free of charge or can be accessed on our website www.bcis.co.za.
- -- Valuation takes place daily and prices can be viewed on our website (www.bcis.co.za) or in the daily newspaper.
- + Actual annual performance figures are available to existing investors on request.
- + Upon request the Manager will provide the investor with portfolio quarterly investment holdings reports.

Management Company Information

Boutique Collective Investments (RF) (Pty) Limited Catnia Building, Bella Rosa Village, Bella Rosa Street, Bellville, 7530 Tel: +27 (0)21 007 1500/1/2 +27 (0)21 914 1880 + Fax: 086 502 5319 + Email: clientservices@bcis.co.za + www.bcis.co.za

Custodian / Trustee Information

The Standard Bank of South Africa Limited Tel: 021 441 4100



DISCLAIMER

Boutique Collective Investments (RF) (Pty) Ltd ("BCI") is a registered Manager of the Boutique Collective Investments Scheme, approved in terms of the Collective Investments Schemes Control Act, No 45 of 2002 and is a full member of ASISA. Collective Investment Schemes in securities are generally medium to long term investments. The value of participatory interests may go up or down and past performance is not necessarily an indication of future performance. BCI does not guarantee the capital or the return of a portfolio. Collective Investments are traded at ruling prices and can engage in borrowing and scrip lending. A schedule of fees, charges and maximum commissions is available on request. BCI creserves the right to close the portfolio to new investors and reopen certain portfolios from time to time in order to manage them more efficiently. Additional information, including application forms, annual or quarterly reports can be obtained from BCI, free of charge. Performance figures quoted for the portfolio are from Morningstar, as at the date of this minimum disclosure document for a lump sum investment, using NAV-NAV with income reinvested and do not take any upfront manager's charge into account. Income distributions are declared withholding tax.BCI retains full legal responsibility for the third party named portfolio. Although reasonable steps have been taken to ensure the validity and accuracy of the information in this document, BCI does not accept any responsibility for any claim, damages, loss or expense, however it arises, out of or in connection with the information in this document, whether by a client, investors or intermediary. This document should not be seen as an offer to purchase any specific product and is not to be construed as advice or guidance in any form whatsoever. Investors are encouraged to obtain independent professional investment and taxation advice before investing with or in any of BCI's products. Access the BCI Privacy Policy and the BCI Terms and Conditions on the BCI website



MINIMUM DISCLOSURE DOCUMENT

31 JANUARY 2022



Stability | Strength | Safety

NOBLE PP BCI WORLDWIDE FLEXIBLE FUND OF FUNDS (B)

MANAGED BY: NOBLE PRIVATE PORTFOLIOS (PTY) LTD - AUTHORISED FSP 568

INVESTMENT OBJECTIVE

The funds is a worldwide flexible fund of funds with the primary investment objective to provide investors with a high long-term total return by investing across local and global asset classes.

INVESTMENT POLICY

Investments to be included in the portfolio will, apart from money market instruments and cash, consist of participatory interests and other forms of participation of local and global collective investment schemes, or other similar schemes operated in territories with a regulatory environment which is to the satisfaction of the manager and trustee of a sufficient standard to provide investor protection at least equivalent to that in South Africa and which is consistent with the portfolio's primary objective, investing in equity securities, property securities, non-equity securities, money market instruments, preference shares, listed and unlisted financial instruments, bonds and other interestbearing instruments and securities.

PERFORMANCE (Net of Fees)

Cumulative (%)	1 Year	3 Years	5 Years	10 Years	Since Inception
Fund	-	-	-	-	-
Fund Benchmark	-	-	-	-	-
Annualised (%)					
Fund	-	-	-	-	-
Fund Benchmark	-	-	-	-	-

Inception date: 13 Jul 2021

Annualised return is the weighted average compound growth rate over the period measured.

Risk Statistics

Highest and Lowest

Fund	1 Year	3 Years	Calendar year performance since inception
Standard deviation	-	-	High -
Maximum drawdown	-	-	Low -

FUND INFORMATION

Portfolio Manager:	Piet de Jongh/Pieter van Zyl				
Launch date:	13 Jul 2021				
Portfolio Value:	R 171 972 236				
NAV Price (Fund Inception):	100 cents				
NAV Price as at month end:	104.25 cents				
JSE Code:	NPPWFB				
ISIN Number:	ZAE000298907				
ASISA Category:	Global Multi Asset Flexible				
Fund Benchmark:	ASISA Worldwide Multi Asset Flexible category average				
Minimum Investment Amount:	None				
#Monthly Fixed Admin Fee:	R15 excl. VAT on all direct investor accounts with balances of less than R100 000				
Valuation:	Daily				
Valuation time:	08:00 (T+1)				
Transaction time:	14:00				
Regulation 28:	No				
FEE STRUCTURE					
Annual Service Fee:	0.86% (Incl. VAT)				

Annual Service Fee:	0.86% (Incl. VAT)
Initial Advisory Fee (Max):	3.45% (Incl. VAT)
Annual Advice Fee:	0 - 1.15% (if applicable)
Initial Fee:	0.00% (Incl. VAT)
Performance Fee:	None
* Total Expense Ratio (TER):	Sep 21 : 1.90% (PY:N/A)
Performance fees incl in TER:	Sep 21 : 0.00% (PY:NaN%)
Portfolio Transaction Cost:	Sep 21 : 0.35% (PY:N/A)
Total Investment Charge:	Sep 21 : 2.25% (PY:N/A)
	All percentages include VAT

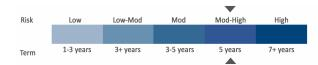
Income Distribution (cpu)

Feb-21	Mar-21	Apr-21	May-21	Jun-21	Jul-21
-	-	-	-	-	-
Aug-21	Sep-21	Oct-21	Nov-21	Dec-21	Jan-22
-	-	-	-	0.00	-

30 June/31 December 2nd working day of Jul/Jan

Date of Income Declaration: Date of Income Payment:

RISK PROFILE



Moderate - High Risk

- This portfolio holds more equity exposure than a medium risk portfolio but less than a high-risk portfolio. In turn the expected volatility is higher than a medium risk portfolio, but less than a high-risk portfolio. The probability of losses is higher than that of a medium risk portfolio, but less than a high-risk portfolio and the expected potential long term investment returns could therefore be higher than a medium risk portfolio.
- Where the asset allocation contained in this MDD reflects offshore exposure, the portfolio is exposed to currency risks. The portfolio is exposed to equity as well as default and interest rate
- risks
- Therefore, it is suitable for medium to long term investment horizons.

NOBLE PP BCI WORLDWIDE FLEXIBLE FUND OF FUNDS (B)

MINIMUM DISCLOSURE DOCUMENT | 31 JANUARY 2022



PORTFOLIO HOLDINGS

As at 31 Dec 2021	Top Holdings (%) As	at 31 Dec 2021
	BlueAlpha BCI Global Equity D	19.6
Domestic Cash 7.51 Offshore Property 5.97 Domestic Bonds 5.76 Domestic Equity 5.22 Offshore Cash 2.48 Domestic Property 0.07 Africa Equity 0.01 Offshore Bonds 0.01	Satrix MSCI World ETF	19.6
	Vunani BCI Global Macro C	19.4
	Old Mutual Global Equity B1	9.8
	Investec W&I BCI Global Leaders Eq B	9.7
	Noble PP Flexible A1	9.0
	Sesfikile BCI Global Property B	5.1
	Select BCI Blended Equity Strategy B	4.7
	As at 31 Dec 2021	72.97 BlueAlpha BCI Global Equity D Satrix MSCI World ETF Vunani BCI Global Macro C Old Mutual Global Equity B1 Investec W&I BCI Global Leaders Eq B Noble PP Flexible A1 Sesfikile BCI Global Property B Select BCI Blended Equity Strategy B

Derivative exposure included above (look-through on underlying funds included) 0.85%

INFORMATION AND DISCLOSURES

Risks

Certain investments - including those involving futures, options, equity swaps, and other derivatives may give rise to substantial risk and might not be suitable for all investors. Where foreign securities are included in the portfolio there may be additional risks such as potential constraints on liquidity and repatriation of funds, macroeconomic risk, political risk, foreign exchange risk, tax risk, settlement risk as well as potential limitations on the availability of market information.

PROJECTED TOTAL EXPENSE RATIO (TER)

Please note: A higher TER ratio does not necessarily imply a poor return, nor does a low TER imply a good return. The current TER cannot be regarded as an indication of future TER's. Transaction Costs are a necessary cost in administering the Fund and impacts Fund returns. It should not be considered in isolation as returns may be impacted by many other factors over time including market returns, the type of Fund, the investment decisions of the investment manager and the TER. The prior year ("PY") TER and Transaction cost calculations are based upon the portfolio's direct costs for the financial year ended 30 June 2021, whilst the underlying portfolios' ratio and cost calculations are based upon their most recent published figures, being 30 September 2021.

Effective Annual Cost:

Boutique Collective Investments adopted the ASISA Standard on Effective Annual Cost ("EAC"). The EAC measure allows you to compare charges on your investments as well as their impact on your investment returns prior to investing. For further information regarding the ASISA Standard on Effective Annual Cost and access to the EAC calculator please visit our website at www.bcis.co.za. BCI calculates the EAC as per the ASISA standard for a period of 3 years up till the most recent TER reporting period.

#Monthly Fixed Admin Fee: R15 excl. VAT which will apply to all direct investor accounts with balances of less than R100 000 at month end, unless an investor transacts online, in which case no such fee will be levied.

Total Investment Charges

* Total Expense Ratio (TER)	Transactional Cost (TC)	Total Investment Charge (TER & TC)
1.90%	0.35%	2.25%
Of the value of the Fund was incurred as expenses relating to the administration of the Fund.	Of the value of the Fund was incurred as costs relating to the buying and selling of the assets underlying the Fund.	Of the value of the Fund was incurred as costs relating to the investment of the Fund.

FAIS Conflict of Interest Disclosure

Please note that your financial advisor may be a related party to the co-naming partner and/or BCI. It is your financial advisor's responsibility to disclose all fees he/she receives from any related party. The portfolio's TER includes all fees paid by portfolio to BCI, the trustees, the auditors, banks, the co-naming partner, underlying portfolios, and any other investment consultants/managers as well as distribution fees and LISP rebates, if applicable. The portfolio's performance numbers are calculated net of the TER expenses. The investment manager earns a portion of the service charge and performance fees where applicable. In some instances portfolios invest in other portfolios which form part of the BCI Scheme. These investments will be detailed in this document, as applicable.

Investment Manager

Noble Private Portfolios (Pty) Ltd is an authorised Financial Service Provider FSP 568.

-- Additional information, including application forms, annual or quarterly reports can be obtained from BCI, free of charge or can be accessed on our website www.bcis.co.za.

Custodian / Trustee Information The Standard Bank of South Africa Limited

Tel: 021 441 4100

- -- Valuation takes place daily and prices can be viewed on our website (www.bcis.co.za) or in the daily newspaper.
- + Actual annual performance figures are available to existing investors on request.
- + Upon request the Manager will provide the investor with portfolio quarterly investment holdings reports.

Management Company Information

Boutique Collective Investments (RF) (Pty) Limited Catnia Building, Bella Rosa Village, Bella Rosa Street, Bellville, 7530 Tel: +27 (0)21 007 1500/1/2 +27 (0)21 914 1880 + Fax: 086 502 5319 + Email: clientservices@bcis.co.za + www.bcis.co.za BOUTIQUE -- COLLECTIVE INVESTMENTS

DISCLAIMER

Boutique Collective Investments (RF) (Pty) Ltd ("BCI") is a registered Manager of the Boutique Collective Investments Scheme, approved in terms of the Collective Investments Schemes Control Act, No 45 of 2002 and is a full member of ASISA. Collective Investment Schemes in securities are generally medium to long term investments. The value of participatory interests may go up or down and past performance is not necessarily an indication of future performance. BCI does not guarantee the capital or the return of a portfolio. Collective Investments are traded at ruling prices and can engage in borrowing and scrip lending. A Schedule of fees, charges and maximum commissions is available on request. BCI reserves the right to close the portfolio to new investors and reopen certain portfolios from time to time in order to manage them more efficiently. Additional information, including application forms, annual or quarterly reports can be obtained from BCI, free of charge. Performance figures quoted for the portfolio are from Morningstar, as at the date of this minimum disclosure document for a lump sum investment, using NAV-NAV with income reinvested and do not take any upfront manager's charge into account. Income distributions are declared withholding tax.BCI retains full legal responsibility for the third party named portfolio. Although reasonable steps have been taken to ensure the validity and accuracy of the information in this document, BCI does not accept any responsibility for any claim, damages, loss or expense, however it arises, out of or in connection with the information in this document, whether by a client, investors or intermediary. This document should not be seen as an offer to purchase any specific product and is not to be construed as advice or guidance in any form whatsoever. Investors are encouraged to obtain independent professional investment and taxation advice before investing with or in any of BCI's products. Access the BCI Privacy Policy and the BCI Terms and Conditions on the BCI website (