

MINIMUM DISCLOSURE DOCUMENT

31 JULY 2022

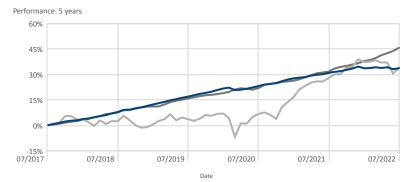
INVESTMENT OBJECTIVE

The Noble PP BCI Flexible Fund is a flexible portfolio that aims to provide investors with consistent inflation-beating total returns, while minimising downside risk with a specific focus on capital growth.

INVESTMENT POLICY

In order to achieve its objective, the investments normally to be included in the portfolio may comprise a combination of assets in liquid form, money market instruments, interest bearing securities, bonds, debentures, corporate debt, equity securities, property securities, preference shares, convertible equities and non-equity securities. The portfolio may invest in participatory interests or any other form of participation in portfolios of collective investment schemes or other similar collective investment schemes. The portfolio may from time to time invest in listed and unlisted financial instruments. The manager may also include forward currency, interest rate and exchange rate swap transactions. The portfolio may make active use of derivatives to reduce the risk that a general decline in the value of equity, property and bonds markets may have on the value of the portfolio. *The investment manager manages the portfolio in line with the following internal maximum exposure restrictions: equity: 40%, property 25%.

PERFORMANCE (Net of Fees)



Noble PP BCI Flexible Fund (A) - Fund Benchmark

Cumulative (%)	1 Year	3 Years	5 Years	10 Years	Since Inception
Fund	2.04	14.25	33.59	103.52	160.75
Fund Benchmark	10.65	25.82	45.73	122.67	206.69
ASISA Category Average	4.85	29.48	34.15	113.16	205.70
Annualised (%)					
Fund	2.04	4.54	5.96	7.36	7.09
Fund Benchmark	10.65	7.96	7.82	8.33	8.34
ASISA Category	4.85	8.99	6.05	7.86	8.31

Average


Inception date: 04 August 2008

Effective 28/05/2021: Noble PP STANLIB Funds amalgamated to Noble PP BCI Funds. Annualised return is the weighted average compound growth rate over the period measured.

Risk Statistics			Highest and Lowest			
Fund	1 Year	3 Years	Calendar yea	r performance since inception		
Standard deviation	1.87%	1.65%	High	14.44%		
Maximum drawdown	-1.12%	-1.26%	Low	2.53%		

MONTHLY RETURNS (%)

	JAN	FEB	MAR	APR	MAY	JUN	JUL	AUG	SEP	ОСТ	NOV	DEC	YTD
2022	-0.7	0.1	0.4	-0.3	0.3	-0.9	0.4	-	-	-	-	-	-0.72
2021	0.6	0.3	0.2	0.7	0.4	0.2	0.6	0.5	0.2	0.7	0.5	0.9	5.92
2020	0.8	0.4	-1.3	0.3	0.4	0.6	0.7	0.7	0.4	0.4	0.8	0.8	5.14
2019	0.8	0.6	0.7	0.8	0.6	0.7	0.6	0.7	0.7	0.5	0.6	0.8	8.41
2018	0.7	0.3	0.7	0.7	0.5	1.0	0.7	1.2	0.2	0.7	0.6	0.8	8.26
2017	0.7	0.7	0.8	0.8	0.7	0.5	0.9	0.7	0.7	0.8	0.5	0.3	8.27



NOBLE PP BCI FLEXIBLE FUND (A)

MANAGED BY: NOBLE PRIVATE PORTFOLIOS (PTY) LTD - AUTHORISED FSP 568

FUND INFORMATION

Portfolio Manager:	Piet de Jongh & Pieter van Zyl
Launch date:	04 August 2008
Portfolio Value:	R 1 034 926 276
NAV Price (Fund Inception):	100 cents
NAV Price as at month end:	122.62 cents
JSE Code:	NPPFA
ISIN Number:	ZAE000151981
ASISA Category:	SA Multi Asset Flexible
Fund Benchmark:	CPI for all urban areas plus 3%
	p.a.
Minimum Investment Amount:	None
#Monthly Fixed Admin Fee:	R15 excl. VAT on all direct
	investor accounts with balances
	of less than R100 000
Valuation:	Daily
Valuation time:	15:00
Transaction time:	14:00
Regulation 28:	No

FEE STRUCTURE

Annual Service Fee: Performance Fee: * Total Expense Ratio (TER): Performance fees incl in TER: **Portfolio Transaction Cost: Total Investment Charge:**

(A)1.44%; (A1) 1.15% (Incl. VAT) None Mar 22 : 1.75% (PY: 1.63%) Mar 22 : 0.00% (PY: 0.00%) Mar 22 : 0.04% (PY: 0.06%) Mar 22 : 1.79% (PY: 1.69%) All percentages include VAT

2nd working day of Jul/Jan

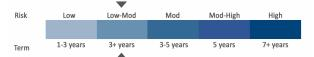
Income Distribution (cpu)

Aug-21	Sep-21	Oct-21	Nov-21	Dec-21	Jan-22
-	-	-	-	2.37	-
Feb-22	Mar-22	Apr-22	May-22	Jun-22	Jul-22
-	-	-	-	2.21	-
Date of Income Declaration: 30 June/31 December					

Date of Income Payment:

RISK PROFILE

ASISA Category Average



Low - Moderate Risk

Where the asset allocation contained in this MDD reflects offshore and equity exposure, the portfolio is exposed to currency and equity risks.

- The portfolio is exposed to default and interest rate risks.
- Therefore, it is suitable for medium term investment horizons
- The expected potential long-term investment returns are lower but less volatile over the medium to long term than higher risk portfolios.

NOBLE PP BCI FLEXIBLE FUND (A) MINIMUM DISCLOSURE DOCUMENT | 31 JULY 2022



PORTFOLIO HOLDINGS

Effective Exposur	re (%)	As at 30 Jun 2022	Top Holdings (%)	As at 30 Jun 2022
			Noble PP BCI Worldwide Flexible Fo	FB 8.5
Domestic Bonds Domestic Cash 18.83	59.71	M&G Equity Fund B	5.8	
Domestic Equity	Offshore Equity 8.30 Offshore Property 0.66		Investec Bank Limited 6.45%	5.7
Offshore Property 0			Ninety One Equity G	4.0
Offshore Cash 0.34 Domestic Property 0.23 Offshore Bonds 0.21 Unit Trusts 0.05 Africa Equity 0.04 Other 0.03		STANLIB Inst Money Market B4	2.8	
		The Land and Agricultural Developm	nent Bank Of	
		South Africa 6.942%	2.7	
	80 120	Coronation Equity Q	2.2	
0 40		80 120	PSG Equity D	2.2
			Redefine Properties Ltd. 6%	1.9
Derivative exposure ir	ncluded abov	e (look-through on	FirstRand Bank Limited 6.792%	1.7

Derivative exposure included above (look-through on underlying funds included) 0.00%

INFORMATION AND DISCLOSURES

Risks

Certain investments - including those involving futures, options, equity swaps, and other derivatives may give rise to substantial risk and might not be suitable for all investors. Where foreign securities are included in the portfolio there may be additional risks such as potential constraints on liquidity and repatriation of funds, macroeconomic risk, political risk, foreign exchange risk, tax risk, settlement risk as well as potential limitations on the availability of market information.

* Total Expense Ratio (TER)

Please note: A higher TER ratio does not necessarily imply a poor return, nor does a low TER imply a good return. The current TER cannot be regarded as an indication of future TER's. Transaction Costs are a necessary cost in administering the Fund and impacts Fund returns. It should not be considered in isolation as returns may be impacted by many other factors over time including market returns, the type of Fund, the investment decisions of the investment manager and the TER. The prior year ("PY") TER and Transaction cost calculations are based upon the portfolio's direct costs for the financial year ended 30 June 2021, whilst the underlying portfolios' ratio and cost calculations are based upon their most recent published figures, being 31 March 2022.

Effective Annual Cost:

Boutique Collective Investments adopted the ASISA Standard on Effective Annual Cost ("EAC"). The EAC measure allows you to compare charges on your investments as well as their impact on your investment returns prior to investing. For further information regarding the ASISA Standard on Effective Annual Cost and access to the EAC calculator please visit our website at www.bcis.co.za. BCI calculates the EAC as per the ASISA standard for a period of 3 years up till the most recent TER reporting period.

#Monthly Fixed Admin Fee: R15 excl. VAT which will apply to all direct investor accounts with balances of less than R100 000 at month end, unless an investor transacts online, in which case no such fee will be levied.

Total Investment Charges

* Total Expense Ratio (TER)	Transactional Cost (TC)	Total Investment Charge (TER & TC)
1.75%	0.04%	1.79%
Of the value of the Fund was incurred as expenses relating to the administration of the Fund.	Of the value of the Fund was incurred as costs relating to the buying and selling of the assets underlying the Fund.	Of the value of the Fund was incurred as costs relating to the investment of the Fund.

FAIS Conflict of Interest Disclosure

Please note that your financial advisor may be a related party to the co-naming partner and/or BCI. It is your financial advisor's responsibility to disclose all fees he/she receives from any related party. The portfolio's TER includes all fees paid by portfolio to BCI, the trustees, the auditors, banks, the co-naming partner, underlying portfolios, and any other investment consultants/managers as well as distribution fees and LISP rebates, if applicable. The portfolio's performance numbers are calculated net of the TER expenses. The investment manager earns a portion of the service charge and performance fees where applicable. In some instances portfolios invest in other portfolios which form part of the BCI Scheme. These investments will be detailed in this document, as applicable.

Investment Manager

Noble Private Portfolios (Pty) Ltd is an authorised Financial Service Provider FSP 568. Appointed sub-investment manager: Stanlib Asset Management (Pty) Ltd (FSP 719).

+ Additional information, including application forms, annual or quarterly reports can be obtained from BCI, free of charge or can be accessed on our website www.bcis.co.za

Custodian / Trustee Information

Tel: 021 441 4100

The Standard Bank of South Africa Limited

- -- Valuation takes place daily and prices can be viewed on our website (www.bcis.co.za) or in the daily newspaper.
- + Actual annual performance figures are available to existing investors on request.
- + Upon request the Manager will provide the investor with portfolio quarterly investment holdings reports

Management Company Information

Boutique Collective Investments (RF) (Pty) Limited Catnia Building, Bella Rosa Village, Bella Rosa Street, Bellville, 7530 Tel: +27 (0)21 007 1500/1/2 +27 (0)21 914 1880 + Fax: 086 502 5319

+ Email: clientservices@bcis.co.za + www.bcis.co.za



DISCLAIMER

Boutique Collective Investments (RF) (Pty) Ltd ("BCI") is a registered Manager of the Boutique Collective Investments Scheme, approved in terms of the Collective Investments Schemes Control Act, No 45 of 2002 and is a full member of ASISA. Collective Investment Schemes in securities are generally medium to long term investments. The value of participatory interests may go up or down and past performance is not necessarily an indication of future performance. BCI does not guarantee the capital or the return of a portfolio. Collective Investments are traded at ruling prices and can engage in borrowing and scrip lending. A schedule of fees, charges and maximum commissions is available on request. BCI reserves the right to close the portfolio to new investors and reopen certain portfolios from time to time in order to manage them more efficiently. Additional information, including application forms, annual or quarterly reports can be obtained from BCI, free of charge. Performance figures quoted for the portfolio are from Morningstar, as at the date of this minimum disclosure document for a lump sum investment, using NAV-NAV with income reinvested and do not take any upfront manager's charge into account. Income distributions are declared on the ex-dividend date. Actual investment performance will differ based on the initial fees charge applicable, the actual investment date, the date of reinvestment and dividend withholding tax.BCI retains full legal responsibility for the third party named portfolio. Although reasonable steps have been taken to ensure the validity and accuracy of the information in this document, BCI does not accept any responsibility for any claim, damages, loss or expense, however it arises, out of or in connection with the information in this document, whether by a client, investor or intermediary. This document should not be seen as an offer to purchase any specific product and is not to be construed as advice or guidance in any form whatsoever. Investors are encouraged to obtain independent professional investment and taxation advice before investing with or in any of BCI's products. Access the BCI Privacy Policy and the BCI Terms and Conditions on the BCI website (www.bcis.co.za).